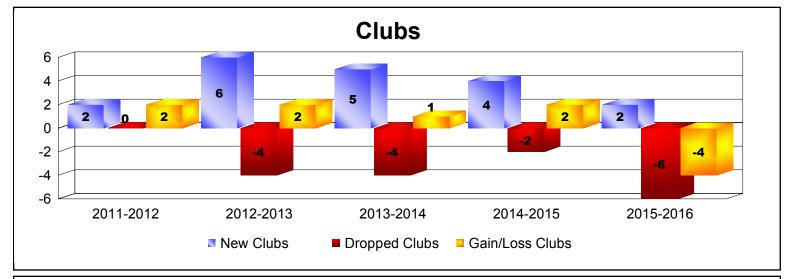
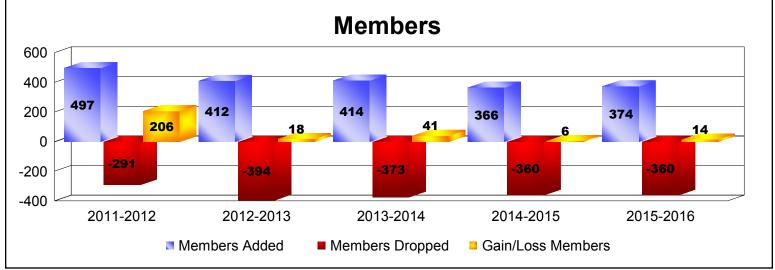
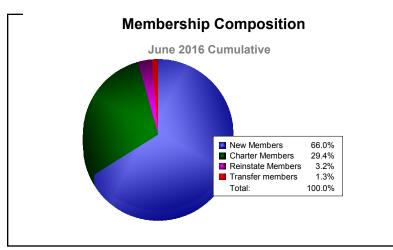
District 318 C

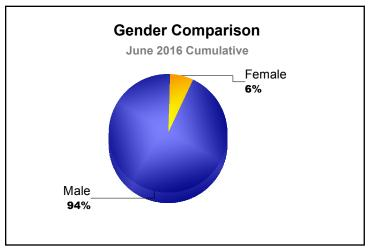
As of June 2016 Cumulative

Year	New Clubs	Dropped Clubs	Gain/ Loss Clubs	New Members	Charter Members	Reinstate Members	Transfer Members	Total Member Added	Total Members Dropped	Gain/ Loss Members
2011-2012	2	0	2	441	48	7	1	497	-291	206
2012-2013	6	-4	2	256	141	14	1	412	-394	18
2013-2014	5	-4	1	249	154	5	6	414	-373	41
2014-2015	4	-2	2	220	124	16	6	366	-360	6
2015-2016	2	-6	-4	247	110	12	5	374	-360	14
Average	4	-3	1	283	115	11	4	413	-356	57









MBR0065 Page 1 of 1 9/15/2016 10:44:54AM